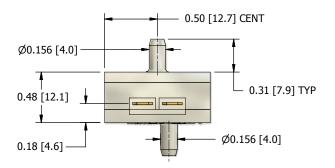
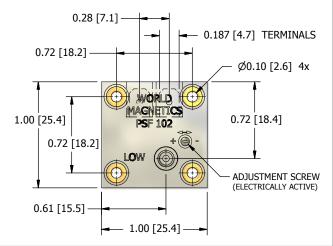


RoHS

MODEL 721X-XXX SHOWN







FEATURES / BENEFITS

- Field adjustable set point ranges from 0.03" H₂O to 25 psi
- High resolution / high accuracy field adjustment mechanism
- Many standard ports and mounting options
- · Custom design and engineering available
- Miniature size, lightweight, low cost
- Dependable long life (20+ million cycles)
- Gold contact points
- · PCB terminals available



SPECIFICATIONS

M			

Standard Tolerance	Varies by option – see Set Point Options overleaf			
Switch Type	SPST (single pole / single throw) normally open normally closed option — contact us			
Switching Medium	Air; compatible fluids on "High" port side			
Mechanical Life	More than 20 million cycles			
Maximum Operating Pressure	Varies by option — see Set Point Options overleaf			
Operating Temp.	+40°F to +150°F (standard) -46°F to +205°F (contact us) +50° - 86°F (700 range)			

PHYSICAL

Case Material	Polycarbonate (optional: Lexan 141, Ryton, Ultem®, Noryl®)
Porting Options	Many standard ports — see Low Port / High Port Options overleaf
Diaphragm Material	Polyurethane / Teflon® (other material options available)
Contact Points	Gold
Electrical Connections	Terminals – .187"x.020" spade (recessed) for use with quick disconnects uninsulated (ref. AMP Faston, #8-640917-1, 187 Series) (PCB terminals available)
Mounting	#4 Screws through mounting lugs; #2 Screws through eyelets; mounting clip available

ELECTRICAL

Weight

Current Rating	40mA resistive for life in excess of 20 million cycles
Operating Voltage	AC/DC - 30V or less with resistive load; 120 VAC neon lamp load

Less than 10 grams

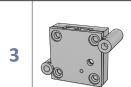
Note: For higher load capabilities see our PSF103, PSF109 and Goldtech series switches.





World Magnetics' exclusive DesignFlex™ feature allows you to quickly custom design a proven pressure, vacuum or differential switch for your application. Choose from our standard PSF102 options as shown or contact our vertically integrated in-house design and engineering team for special features.

· ·	J	0 0	•				
SET POINT OPTIONS							
	700	710	711	712	713	723	714
In. H ₂ 0	0.03 to 0.1	0.1 to 0.5	0.5 to 2.0	2.0 to 15.0	15.0 to 60.0	60.0 to 100.0	100.0 to 692.0
mbar	0.07 to 0.25	0.25 to 1.25	1.25 to 4.98	4.98 to 37.36	37.36 to 149.5	149.5 to 249.0	249.0 to 1723.5
psi	0.001 to 0.004	0.004 to 0.018	0.018 to 0.072	0.072 to 0.542	0.542 to 2.17	2.17 to 3.61	3.61 to 25.0
Maximum Operating Pressure	2psi	4psi	8psi	8psi	15psi	30psi	30psi
Tolerance	+/- 0.03" H20	+/- 0.1" H ₂ 0	+/- 0.2" H ₂ 0	+/- 0.5" H ₂ 0	+/- 10%	+/- 10%	+/- 10%
Diaphragm Material	PUR only	Teflon only	PUR or Teflon	PUR or Teflon	PUR or Teflon	PUR or Teflon	PUR or Teflon
LOW PORT OPTIONS HIGH PORT OPTIONS							
1	2		1	2		3	



No Port

(.060" vent hole) w/mtg. lugs

Smooth Port .156" diameter

for 1/8" ID tubing w/mtg. lugs





Smooth Port .156" diameter

for 1/8" ID tubing w/o mtg. lugs

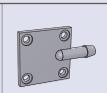
No Port (.060" vent hole) w/o mtg. lugs








1/8" NPT Port



for 3/16" ID tubing

5


7



Barbed Port for 3/16" ID tubing w/mtg. lugs

5

7



Barbed Port for 3/16" ID tubing w/o mtg. lugs

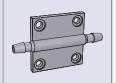


2 Teflon (optional)

8



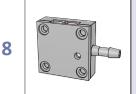
No Port



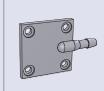
Flow-Thru Barbed Port for 1/8" ID tubing



Barbed Port for 1/8" ID tubing w/mtg. lugs



Barbed Port for 1/8" ID tubing w/o mtg. lugs



Barbed Port

for 1/8" ID tubing

1/4" Port

for Quick Connect Fitting

0

Model Design Guide PSF102 Series Number

Low Port Option Number

High Port Option Number

Diaphragm Option Number

Three Digit Set Point Option Number